

First Quarter & Business Update

May 23, 2023

THURSDAY

Disclaimer

This presentation may not be retained by you, and neither this presentation nor the information contained herein may be reproduced, redistributed or provided to any other person or published, in whole or in part, for any purpose, without the express and prior written consent of Complete Solaria, Inc. ("Complete Solaria"), and Freedom Acquisition I Corp. ("Freedom").

This presentation contains "forward-looking" statements about Complete Solaria and Freedom and their industries, and that involve substantial risks and uncertainties. All statements other than statements of historical facts, including statements regarding Complete Solaria and Freedom's strategies, future financial condition, future operations, projected costs, prospects, plans, objectives of management and expected market growth, are forward-looking statements. In some cases, you can identify forward-looking statements by terminology such as "aim," "anticipate," "assume," "believe," "contemplate," "could," "design," "due," "estimate," "expect," "goal," "intend," "may," "objective," "plan," "positioned," "potential," "predict," "seek," "should," "target," "will," "would" and other similar expressions that are predictions of or indicate future events and future trends, or the negative of these terms or other comparable terminology.

Complete Solaria and Freedom have based applicable forward-looking statements largely on their current expectations, estimates, forecasts and projections about future events and financial trends that Complete Solaria and Freedom believe may affect their financial condition, results of operations, business strategy and financial needs. Although Complete Solaria and Freedom believe that they have a reasonable basis for each forward-looking statement contained in this presentation, Complete Solaria and Freedom cannot guarantee that the future results, levels of activity, performance or events and circumstances reflected in the forward-looking statements will be achieved or occur at all. Furthermore, if the forward-looking statements prove to be inaccurate, the inaccuracy may be material. Except as required by law, Complete Solaria and Freedom undertake no obligation to update any forward-looking statements, whether as a result of new information, future events or otherwise. You are cautioned not to place undue reliance on forward-looking statements. You should carefully consider the risks and uncertainties described in the "Risk Factors" section of the registration statement on Form S-4, initially filed by Freedom with the U.S. Securities and Exchange Commission (the "SEC") on February 10, 2023 (as may be amended and supplemented from time to time, "Registration Statement") and in other documents filed by Freedom with the SEC.

The financial, operational, industry and market projections, estimates and targets in this presentation are forward-looking statements that are based on assumptions that are inherently subject to significant uncertainties and contingencies, many of which are beyond Complete Solaria's and Freedom's control. While all financial, operational, industry and market projections, estimates and targets are necessarily speculative, Complete Solaria and Freedom believe that the preparation of prospective financial, operational, industry and market projection, estimate or target extends from the date of preparation. Complete Solaria's independent auditors have not studied, reviewed, completed or performed any procedures with respect to the projections for the purpose of their inclusion in this presentation, and, accordingly, they did not express an opinion or provide any other form of assurance with respect thereto for the purpose of this presentation. The assumptions and estimates underlying the projected, expected or target results are inherently uncertain and are subject to a wider variety of significant business, economic, regulatory and competitive risks and uncertainties that could cause actual results to differ materially from those contained in the financial, operational, industry and market projections, estimates and targets, including assumptions, risks and uncertainties described in connection with "forward-looking" statements above. The inclusion of financial, operational, industry and market projections, estimates and targets to be a reliable prediction of future events.

This presentation shall not constitute an offer to sell or the solicitation of an offer to buy any securities of Complete Solaria or Freedom, nor shall there be any sale of any securities of Complete Solaria or Freedom in any jurisdiction in which, or to any investor to whom, such offer, solicitation or sale would be unlawful prior to registration or qualification under the securities laws of any such jurisdiction.

In connection with the proposed transaction, Freedom has filed the Registration Statement with the SEC, which contains a preliminary prospectus and proxy statement of Freedom, referred to as a proxy statement/prospectus. After the Registration Statement is declared effective, a final proxy statement/prospectus will be sent to all Freedom shareholders. Freedom will also file other documents regarding the proposed transaction with the SEC. Shareholders of Freedom are advised to read the Registration Statement, the proxy statement/prospectus and all other relevant documents filed or that will be filed with the SEC in connection with the SEC by Freedom (when available) through the website maintained by the SEC at http://www.sec.gov or upon written request to Freedom Acquisition I Corp., 14 Wall Street, 20th Floor, New York, NY 10005.

Freedom and Complete Solaria and their respective directors and executive officers may be deemed to be participants in the solicitation of proxies from Freedom's shareholders in connection with the proposed transaction. A list of the names of such directors and executive officers and information regarding their interests in the proposed transaction is contained in the proxy statement/prospectus. You may obtain free copies of these documents as described in the preceding paragraph.

This presentation is not intended to be all-inclusive or to contain all the information that a person may desire in considering an investment in Complete Solaria or Freedom and is not intended to form the basis of any investment decision in Complete Solaria or Freedom. You should consult your own legal, regulatory, tax, business, financial and accounting advisors to the extent you deem necessary, and you must make your own investment decision and perform your own independent investigation and analysis of an investment in Complete Solaria or Freedom and the transactions contemplated in this presentation.



NEITHER THE SEC NOR ANY STATE OR TERRITORIAL SECURITIES COMMISSION HAS APPROVED OR DISAPPROVED OF THE SECURITIES OR DETERMINED IF THIS PRESENTATION IS TRUTHFUL OR COMPLETE.

This presentation contains information concerning Complete Solaria's products, services and industry, including market information and growth rates of the markets in which Complete Solaria participates, that may be based on industry surveys and publications or other publicly available information, other third-party survey data and research reports. Such information involves assumptions and limitations; therefore, there can be no guarantee as to the accuracy or reliability of such assumptions and you are cautioned not to give undue weight to this information. Further, no representation is made as to the reasonableness of the assumptions made within or the accuracy or completeness of any projections or modeling or any other information contained herein. Any data on past performance or modeling contained herein is not an indication as to future performance. Such modelling data is subject to change. Neither Complete Solaria nor Freedom has independently verified any third-party information. Similarly, any third-party survey data and research reports, while believed by the Complete Solaria to be reliable, may be based on limited sample sizes and have not been independently verified by Complete Solaria or Freedom. In addition, projections, assumptions, estimates, goals, targets, plans and trends of the future performance of the industry in which Complete Solaria operates, and their future performance, are necessarily subject to uncertainty and risk due to a variety of factors, including those described above. Such and other factors could cause results to differ materially from those expressed in any estimates made by independent parties and by Complete Solaria and Freedom. Neither Complete Solaria nor Freedom assumes any obligation to update the information in this presentation.

Certain financial information and data contained in this presentation may be unaudited and may not conform to Regulation S-X promulgated under the Securities Act of 1933, as amended. Accordingly, such information and data may not be included in, may be adjusted in or may be presented differently in, any proxy statement or registration statement to be filed by Complete Solaria or Freedom with the SEC.

This presentation may contain "non-GAAP financial measures" that are financial measures that either exclude or include amounts that are not excluded or included in the most directly comparable measures calculated and presented in accordance with U.S. generally accepted accounting principles ("GAAP"). Because not all companies use identical calculations, any presentations of non-GAAP financial measures may not be comparable to other similarly titled measures of other companies and can differ significantly from company to company.

Complete Solaria and Freedom, as applicable, own or have rights to various trademarks, service marks and trade names that they use in connection with the operation of their respective businesses. This presentation may also contain trademarks, service marks, trade names and copyrights of third parties, which are the property of their respective owners. The use or display of third parties' trademarks, service marks, trade names or products in this presentation is not intended to, and does not imply, a relationship with Complete Solaria or Freedom, or an endorsement or sponsorship by or of Complete Solaria or Freedom. Solely for convenience, the trademarks, service marks, trade names and copyrights referred to in this presentation may appear without the TM, SM, * or © symbols, but such references are not intended to indicate, in any way, that Complete Solaria or Freedom, as applicable, will not assert, to the fullest extent under applicable law, their rights or the right of the applicable licensor to these trademarks, service marks, trade names and copyrights. All trademarks, names, logos, text, graphics, and other content that are the property of Complete Solaria or Freedom may not be used or reproduced without the express written consent of Complete Solaria or Freedom, as applicable. All rights reserved.

Today's Agenda

- 1. Announcements Will Anderson, CEO
- 2. Differentiating Attributes of Complete Solaria Will Anderson, CEO
- 3. Near-term Profitability Brian Wuebbels, CFO
- 4. FACT Update Adam Gishen, CEO Freedom Acquisition 1 Corp.
- 5. Wrap-up and Q&A Will Anderson, CEO



Announcements

- Final steps towards closing deSPAC transaction
- Adjustments to revenue accounting
- New 2023 financial outlook
- Attractive valuation adjustment

Differentiating Attributes of Complete Solaria

A unique offering that is outpacing the industry and overcoming short term macro hurdles



- Unique Offering
 - End to End Solution
 - Hardware, software, and project management

• High Growth in an uncapped Market

- \circ ~ Projected to nearly double in 2023 vs industry forecast of 7% ~
- Resiliency
 - Growing in California Post-NEM2
 - Agile response to rising interest rates
 - Growth in Europe
- Projected Near-term Profitability
 - \circ ~ Positive EBITDA and Net Income projected in Q4 ~

Unique Offering

Section II.a



©2023 Complete Solaria 05/23/2023



Our Mission

Provide innovative, end-to-end solar energy solutions

and an exceptional customer experience.



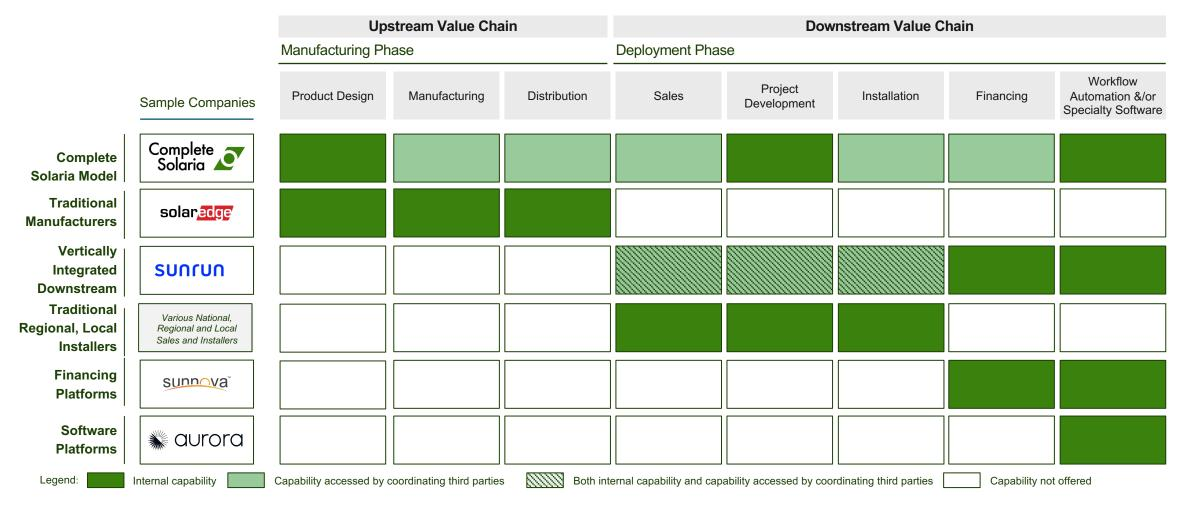
Complete Solaria's products, software, and model deliver better customer results

An end-to-end customer experience



Complete Solaria manages the entire value chain

Bringing a unique model to the residential solar market

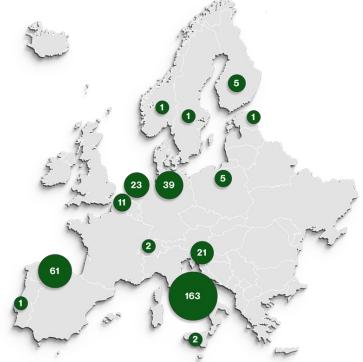


Achieving benefits of Complete Solar and Solaria integration



Significant revenue synergies expected to drive growth in 2H23

2023 Complete Solar Footprint
 2023 Solaria Pro Partners (1,343)



Complete Solaria Growth Initiatives:

Bundle Solaria panels with software, services, and financing to increase Pro Partner share of wallet

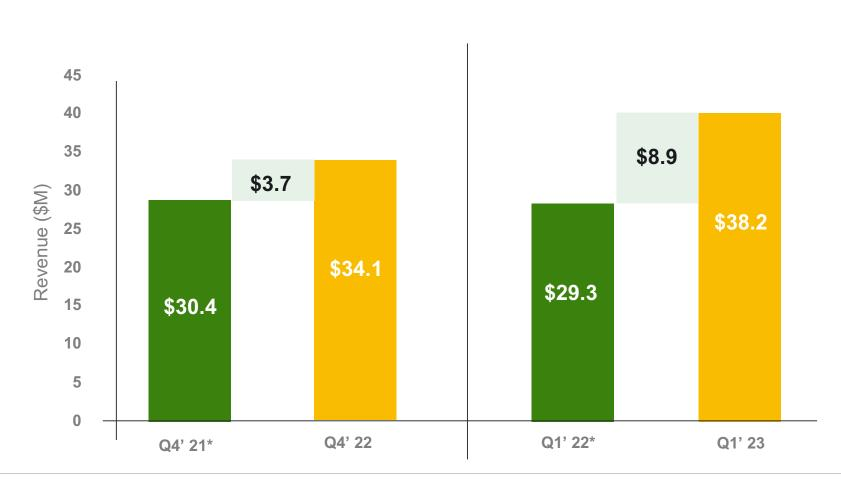
Attract national sales partnerships and leverage Pro Partners for construction services

Expand foothold in important European markets

High Growth in an Uncapped Market Section II.b



Quarterly revenue growth accelerated in Q1



Complete Solaria Y/Y Revenue

Management Commentary

- Revenue ramp is accelerating
- 30% increase vs same prior-year period
- 30% vs 12% YoY (Q1 vs Q4)
- Q1 QoQ growth overcomes traditional downturn seasonality

3

Expanding systems revenue to new geographies aided by Solaria merger

While the rest of the industry flattens, geographic expansion expected to drive Complete Solaria growth

- Launched in NH in Q2
 - \$2M bookings expected in first month



- Expanding small commercial systems partnership with national retailer
 - Existing markets
 - Starting projects in Ohio and New Mexico



Resiliency

Section II.c



©2023 Complete Solaria

05/23/2023

We are taking market share in California

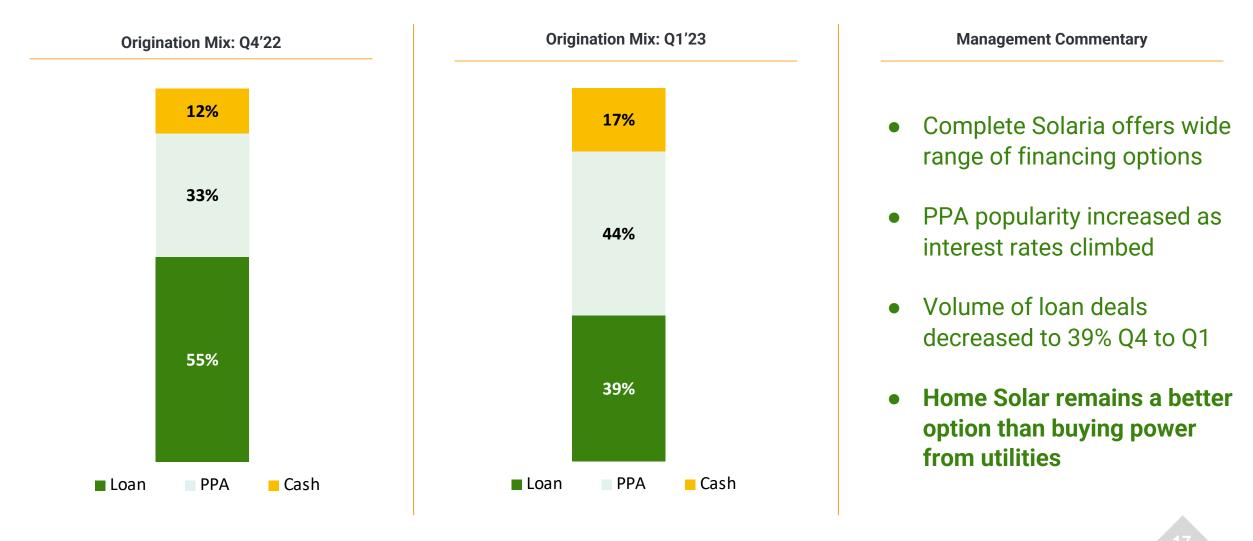


Management Commentary

- Spike in CA activity before NEM 2 Deadline
- Post-NEM 2 already back on track
- Q1 Originations 40% higher YoY

Our finance products provide flexibility in high interest rate environment

Shift to PPAs as loans become more expensive



... and we're buffered by growth in Europe

European Revenue 2022 vs Expected 2023



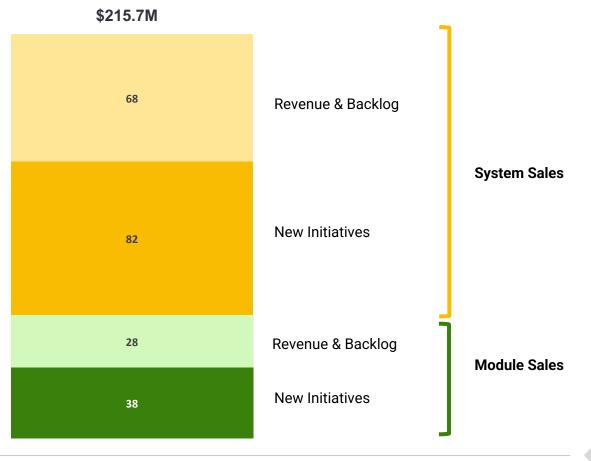
- Strong demand in Europe is creating orders and significant growth opportunities
- Establishing permanent operations center in Germany
- 150% revenue growth YoY



40 MW

Healthy backlog of contracted projects supports revenue plan

- \$57M of backlog identified in 2023
- \$38.2M of revenue in Q1
- Add \$120M revenue from core businesses



Domestic panel production taking advantage of IRA incentives

Section 45X Advance Production Manufacturing Credit

- 30% investment credit up to \$10B
- Complete Solaria in strong position to win an allocation
 - One of a very small set of domestic manufacturers
 - Uniquely focused on the residential market
 - Uniquely vertically integrated

Domestic production strategy

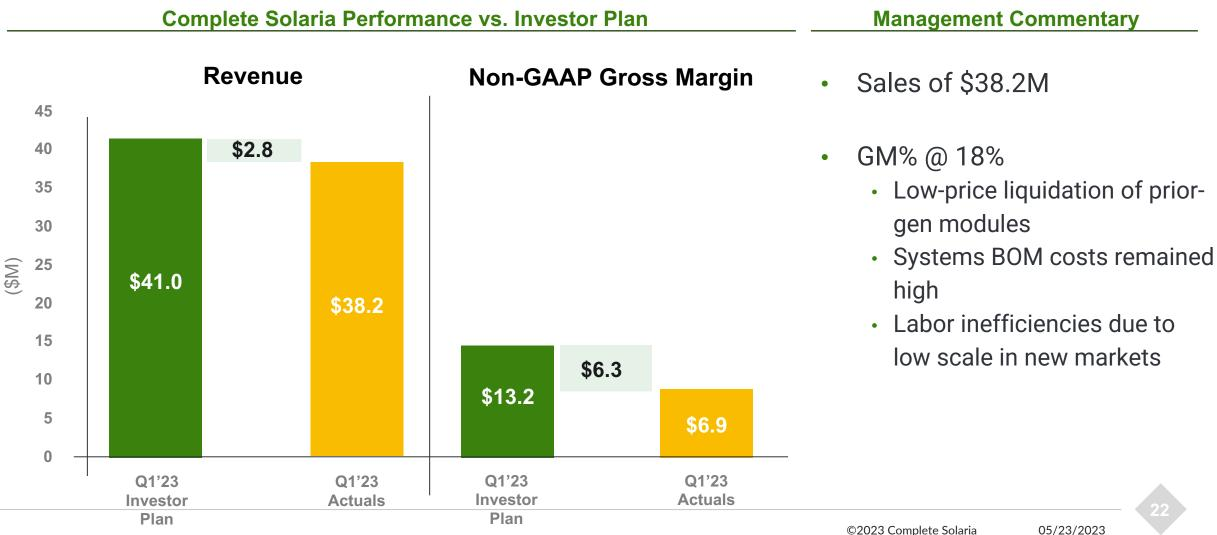
- Joint Venture or Sourcing Agreement with Potential Strategic Partner
 - Offering up to a \$0.03 per watt savings over the current supply chain
 - \$30M in savings per 1 GW of solar produced at a US plant with overseas cell supply

Near-term Profitability

Section III

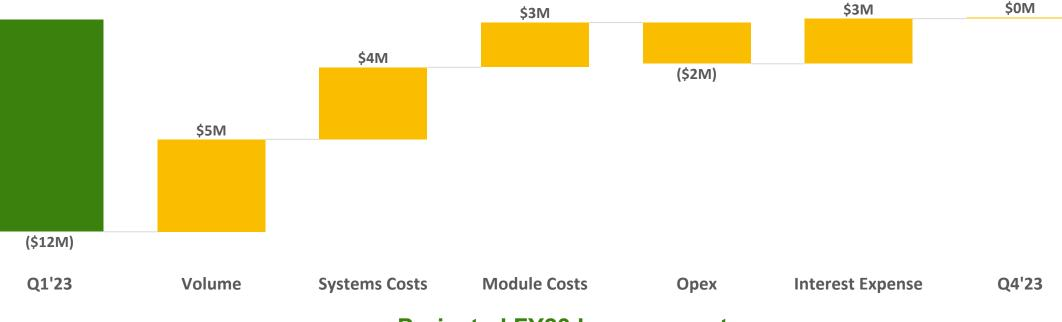


Q1 Non-GAAP Performance



Forecasted Path to Profitability

Q1 to Q4 2023 Non-GAAP Net Income Bridge



Projected FY23 Improvements

- Sales of \$80.0M in Q4, up 100% vs. Q1
- Systems BOM cost reductions from lower module & components costs
- Greater Modules margins driven by next gen PowerX+ and Power XT products
- Opex investment to support sales growth
- Refinance subsidiary debt post-deSPAC

Complete Solaria 2023 Forecast Outlook

Income Statement (\$M)	Proforma	Outlook (Non-GAAP)						
	TY 2022	Q1′23A	Q2'23	Q3'23	Q4'23	TY 2023	TY 2024	
System Sales	62.9	18.6	28.9	38.4	57.3	143.2	230.6	
Module Sales	47.3	18.7	8.8	17.8	20.0	65.4	147.0	
Software and Services	3.6	0.8	1.6	2.3	2.6	7.3	20.3	
Revenue	113.8	38.2	39.3	58.4	80.0	215.8	397.9	
COGS	87.2	31.3	27.6	39.6	53.5	152.1	268.9	
Gross Margin	26.6	6.9	11.6	18.8	26.5	63.7	129.0	
Total Operating Expense	57.5	15.8	21.5	22.9	25.7	85.9	101.0	
Operating Income	(30.9)	(8.9)	(9.9)	(4.1)	0.7	(22.2)	28.1	
Other Income & Expenses	6.3	3.3	3.0	1.7	0.7	8.6	1.0	
Net Income (Loss)	(37.2)	(12.2)	(12.9)	(5.8)	0.1	(30.8)	27.0	
GP (%)	23.4%	18.0%	29.6%	32.2%	33.1%	29.5%	32.4%	
MW	97.5	28.6	27.2	50.1	58.3	164.2	382.0	

Revenue

- Sales up 90% vs. FY22
- Systems growth fueled by new markets
- Modules reflect current market

Gross Margin

- Q2 return to historic averages in Systems business
- Growth in margins driven by cost reductions and scale benefits

Net Income

- Subsidiary debt refinancing
- Break-even in Q4

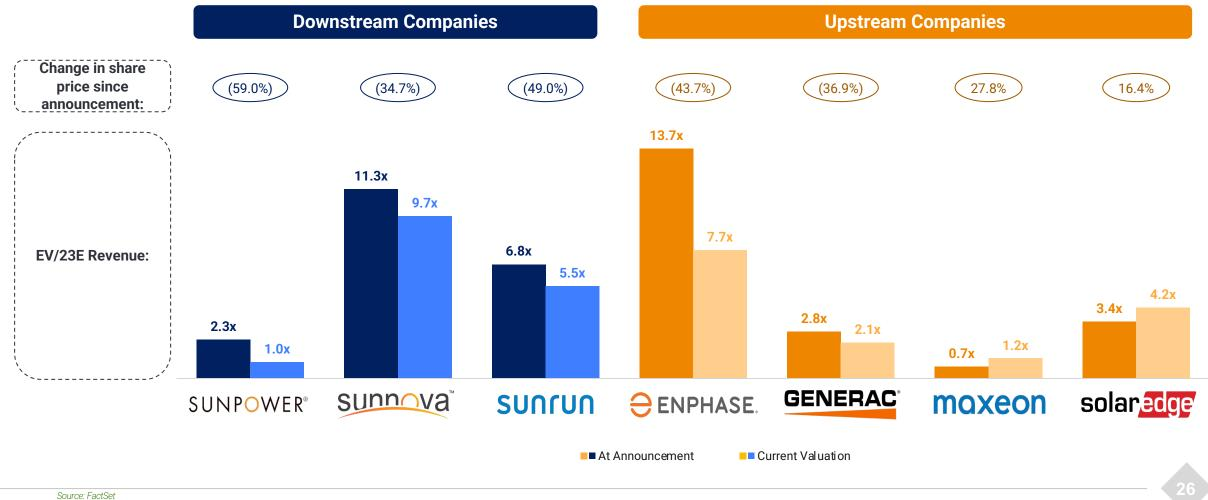
FACT Update

Section IV



Public Comparables Valuation at Announcement vs. Today

Since announcement, peer share prices have decreased ~26% on average Complete Solaria has lowered its pre-money equity value from \$450mm to \$225mm¹



Note: Market data as of 5/22/2023. At announcement data as of 9/28/2022

1. In light of this updated valuation, Freedom and Complete Solaria intend to correspondingly amend the valuation reflected in their business combination agreement

Transaction Overview

Sources & Uses		Illustrative Pro Forma Capitali	zation	Illustrative Pro Forma Ownership	
(\$in millions)		(\$ in millions, except share price)			
Sources: Rolled Equity from Existing Investors SPAC Cash ¹ Convertible Notes ² Total Sources Uses: Rolled Equity from Existing Investors Cancellation of RMRLT Investment in Solaria Cash to Balance Sheet Estimated Transaction Fees Total Uses	\$225 70 40 \$335 \$225 7 90 13 \$335	Share Price at Close Pro Forma Shares Outstanding ³ Pro Forma Equity Value (+) Debt Outstanding (-) Cash to Balance Sheet Pro Forma Total Enterprise Value Operating Metrics: FY2023E Revenue FY2024E Revenue NTM (Q2 2023 - Q1 2024) Revenue NTM (Q2 2023 - Q1 2024) Revenue Enterprise Value / FY2023E Revenue Enterprise Value / FY2024E Revenue NTM Revenue	\$10.00 43.6 \$436 34 (90) \$380 \$235 412 289 1.6x 0.9x 1.3x	 Target Rolled Equity Convertible Notes² SPAC sponsor⁴ SPAC Public Shareholders⁵ 	
\$380 million Pro Forma Enterprise Value		1.6x / 0.9x / 1.3x 2023E / 2024E / NTM Revenue		FACT Sponsor has Committed to Transfer Sponsor Shares for New Investors who Commit Capital to the Transaction, Lowering their Effective Entry Multiple	

Assumes 37.7% redemptions

1

З.

- Proceeds from Convertible Notes received prior to Closing. Convertible Note balance includes the assumption of \$6.7 million of RMRLT investment in Solaria. Represents cancellation of \$90.3 million of RMRLT's investment in Solaria
 - Excludes warrants

- 4. Includes 1.15 million Class B shares that will be transferred to Polar Multi-Strategy Master Fund and Brener International Group
- 5. Includes available sponsor shares for PIPE and non-redemption agreements

©2023 Complete Solaria


27

Wrap-Up & Q&A

Section V



Solaria Featured in NAHB New American Home 2023



Appendix HUHHHHH

Complete Solaria GAAP to Non-GAAP Bridge

FY 22 GAAP to Non-GAAP Reconciliation	n (\$K)	Q123 GAAP to Non-GAAP Reconciliation (\$K)			
FY2022 GAAP Net Income	(68,720)	Q123 GAAP Net Income	(22,834)		
Purchase Price Accounting related to Merger	5,330	Finance Fee True-up	2,781		
DeSPAC/S-4 Expenses	3,848	DeSPAC/S-4 Expenses	2,765		
Stock Based Compensation Expense	2,700	Intangibles Amortization	493		
Warrant Revaluation	13,500	Legal Settlement	500		
Merger Expenses	2,000	Inventory Reserve	1,995		
Legal Settlement	400	Accounts Receivable Reserve	2,117		
Inventory Reserve	2,700				
Accounts Receivable Reserve	1,000				
FY2022 Non-GAAP Net Income	(37,242)	Q123 Non-GAAP Net Income	(12,183)		

3